

Capacity regulation with pulse solenoid valve EVRP 10

Capacity regulation with pulse solenoid valve EVRP 10



Introduction



Danfoss has developed a pulsating solenoid valve, EVRP 10, for use in applications where an extremely accurate regulation of media temperature is required.

Pulse solenoid valve EVRP 10 is used as a capacity regulator to adapt compressor capacity to the actual evaporator load.

EVRP 10 must be installed in a bypass between the high and low pressure sides of the refrigeration system. It is specially designed for hot gas injection between evaporator and expansion valve.

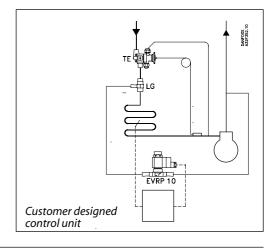
Application

- Container refrigeration systems
- Ice cream production
- Air conditioning plant

Function

Capacity regulation is controlled by a signal from a temperature sensor located in the cooled medium, for instance air. The signal is converted by a control unit into a pulse modulated signal for the EVRP pulse solenoid valve.

This form of regulation is very stable. Variations in the temperature of refrigerated items can be held within $\pm 0.25^{\circ}\text{C}$.



Ordering

Separate valve body

Туре	Connection	Code no.
EVRP 10	½ in. solder ODF	32F3298

Coils for EVRP 10

Voltage	Frequency	Connection	Power consumption	Code no.
24 V a.c.	50/60 Hz	Terminal box	8 W	18Z6826
20±4 V d.c.		Terminal box	14 W	18Z6875
24±4 V d.c.		Terminal box	14 W	18Z6964

Technical data

Valve body

Refrigerants	R 12, R 22, R 134a, R 502
k _V value	1.5 m³/h
Min. opening differential pressure	0.05 bar
Max. opening differential pressure	21 bar
Max. working pressure, PB	42 bar
Media temperature	-60 - +120°C
Mounting condition	Armature vertically upwards ±30°
Max. operating cycles	10 per minute
Life in no. of operating cycles	Min. 5 × 10 ⁶

Coils

Туре	18Z6826	18Z6875	18Z6964	
Rated supply voltage	24 V a.c10/+25%	20±4 V d.c.	24±4 V d.c.	
Rated power consumption	8 W	14 W	14 W	
Ambient temperature	−40 - +80°C	−40 - +50°C	−40 - +50°C	
Enclosure	IP 67	IP 67	IP 67	
Screws	18/8 stainless steel	18/8 stainless steel	Zn-chromated	
Coil colour	White	Blue	Black	

© Danfoss A/S (IP-MC / mr), 04- 2004 RD3KB102

Technical leaflet

Capacity regulation with pulse solenoid valve EVRP10

Hot gas replacement capacity

Capacities are given for 100% opening of EVRP and are composed of the EVRP hot gas capacity + the extra capacity yielded by the thermostatic expansion valve to maintain constant superheat across the evaporator.

Evaporating temperature	Hot gas replacement capacity Q kW				
te	at condensing temperature t _C °C				
°C	+20	+30	+40	+50	+60
+10	10.1	13.7	16.7	19.9	23.2
0	11.0	13.7	16.8	20.0	23.5
-10	11.1	13.8	16.9	20.2	23.7
-20	11.2	14.0	17.1	20.5	24.0
-30	11.3	14.1	17.3	20.8	24.4
+10	18.4	25.2	30.6	36.5	42.6
0	20.5	25.5	31.1	37.1	43.5
-10	20.8	25.9	31.6	37.9	44.5
-20	21.1	26.3	32.2	38.7	45.6
-30	21.4	26.8	32.9	39.6	46.8
+10	12.2	16.5	20.3	24.5	28.7
0	13.0	16.6	20.5	24.6	28.9
-10	13.1	16.7	20.6	24.9	29.2
-20	13.2	16.8	20.8	25.2	29.6
-30	13.4	17.0	21.1	25.5	30.2
+10	16.1	21.4	25.0	28.6	31.8
0	17.9	21.6	25.2	28.9	32.1
-10	18.1	21.7	25.5	29.2	32.6
-20	18.2	21.9	25.8	29.6	33.1
-30	18.4	22.2	26.2	30.1	33.7

Subcooling = 4 K. Superheat = 0 K.

The evaporator load is given by the actual application and the limits set when sizing the system. The compressor capacity can be found from data supplied. The difference between compressor capacity and evaporator output at any given time is the required hotgas replacement capacity.

Example:

The temperature of refrigerated items in an R 22 container refrigeration system must be precisely 8°C.

According to the specification, the compressor capacity at an evaporating temperature of 0°C and a condensing temperature of 40°C is 70 kW. The evaporator output needed to maintain the temperature of the items in the container at 8°C is calculated as 58 kW.

To obtain balance in the refrigeration system, 70 - 58 = 12 kW must be applied to the low-pressure side via EVRP 10.

At an evaporating temperature of 0°C and a condensing temperature of 40°C, EVRP gives 31.1 kW at 100% opening (see capacity table above).

The 12 kW therefore corresponds to a degree of opening of EVRP 10 to:

$$\frac{12 \times 100}{31.1} = 39\%$$

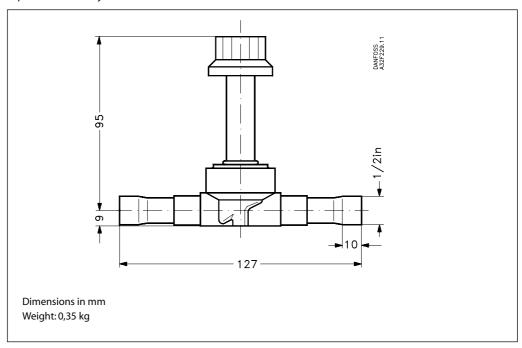
If changes occur in the ambient temperature of the required evaporator output, etc. the degree of opening of EVRP 10 is constantly changed via the control unit to maintain the temperature of refrigerated items within the range $8^{\circ}\text{C} \pm 0.25^{\circ}\text{C}$.

Technical leaflet

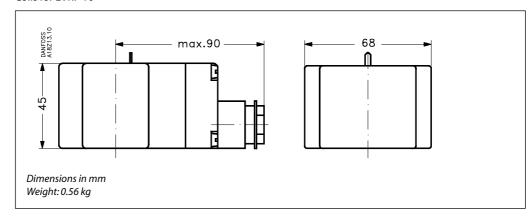
Capacity regulation with pulse solenoid valve EVRP10

Dimensions and weight

Separate valve body for EVRP 10



Coils for EVRP 10



Danfoss can accept no responsibility for possible errors in catalogues, brochures and other printed material. Danfoss reserves the right to alter its products without notice. This also applies to products already on order provided that such alterations can be made without subsequential changes being necessary in specifications already agreed.

All trademarks in this material are property of the respective companies. Danfoss and the Danfoss logotype are trademarks of Danfoss A/S. All rights reserved.

4